# **RotaTeq®**

## [Rotavirus Vaccine, Live, Oral, Pentavalent]

#### **DESCRIPTION**

RotaTeq\* is a live, oral pentavalent vaccine that contains 5 live reassortant rotaviruses. The rotavirus parent strains of the reassortants were isolated from human and bovine hosts. Four reassortant rotaviruses express one of the outer capsid proteins (G1, G2, G3, or G4) from the human rotavirus parent strain and the attachment protein (P7) from the bovine rotavirus parent strain. The fifth reassortant virus expresses the attachment protein, P1A (genotype P[8]), hereafter referred to as P1[8], from the human rotavirus parent strain and the outer capsid protein G6 from the bovine rotavirus parent strain (see Table 1).

Table	1	

	Human Rotavirus Parent		Reassortant Outer Surface	
	Strains	Bovine Rotavirus Parent	Protein Composition	
Name of	and Outer Surface Protein	Strain and Outer Surface	(Human Rotavirus Component	Minimum Dose Levels
Reassortant	Compositions	Protein Composition	in Bold)	(10 <sup>6</sup> infectious units)
G1	WI79 – G1, P1[8]		<b>G1</b> , P7[5]	2.2
G2	SC2 – G2, P2[6]		<b>G2</b> , P7[5]	2.8
G3	WI78 – G3, P1[8]	WC3 - G6, P7[5]	<b>G3</b> , P7[5]	2.2
G4	BrB – G4, P2[6]		<b>G4</b> , P7[5]	2.0
P1[8]	WI79 – G1, P1[8]		G6, <b>P1[8]</b>	2.3

The reassortants are propagated in Vero cells using standard cell culture techniques in the absence of antifungal agents.

The reassortants are suspended in a buffered stabilizer solution. Each vaccine dose contains sucrose, sodium citrate, sodium phosphate monobasic monohydrate, sodium hydroxide, polysorbate 80, cell culture media, and trace amounts of fetal bovine serum. RotaTeg contains no preservatives.

RotaTeg is a pale yellow clear liquid that may have a pink tint.

## **CLINICAL PHARMACOLOGY**

Rotavirus is a leading cause of severe acute gastroenteritis in infants and young children, with over 95% of these children infected by the time they are 5 years old. The most severe cases occur among infants and young children between 6 months and 24 months of age. Mechanism of Action

The exact immunologic mechanism by which RotaTeq protects against rotavirus gastroenteritis is unknown (see CLINICAL STUDIES, *Immunogenicity*). RotaTeq is a live viral vaccine that replicates in the small intestine and induces immunity.

## **CLINICAL STUDIES**

Overall, 72,324 infants were randomized in 3 placebo-controlled, phase 3 studies conducted in 11 countries on 3 continents. The data demonstrating the efficacy of RotaTeq in preventing rotavirus gastroenteritis come from 6,983 of these infants from the US (including Navajo and White Mountain Apache Nations) and Finland who were enrolled in 2 of these studies: the Rotavirus Efficacy and Safety Trial (REST) and Study 007. The third trial, Study 009, provided clinical evidence supporting the consistency of manufacture and contributed data to the overall safety evaluation.

The racial distribution of the efficacy subset was as follows: White (RotaTeq 68%, placebo 69%); Hispanic-American (RotaTeq 10%, placebo 9%); Black (2% in both groups); Multiracial (RotaTeq 4%,

<sup>\*</sup> Registered trademark of MERCK & CO., Inc., Whitehouse Station, NJ, 08889 USA COPYRIGHT © 2006 MERCK & CO., Inc. All rights reserved

placebo 5%); Asian (<1% in both groups); Native American (RotaTeq 15%, placebo 14%), and Other (<1% in both groups). The gender distribution was 52% male and 48% female in both vaccination groups.

The efficacy evaluations in these studies included: 1) Prevention of any grade of severity of rotavirus gastroenteritis; 2) Prevention of severe rotavirus gastroenteritis, as defined by a clinical scoring system; and 3) Reduction in hospitalizations due to rotavirus gastroenteritis.

The vaccine was given as a three-dose series to healthy infants with the first dose administered between 6 and 12 weeks of age and followed by two additional doses administered at 4- to 10-week intervals. The age of infants receiving the third dose was 32 weeks of age or less. Oral polio vaccine administration was not permitted; however, other childhood vaccines could be concomitantly administered. Breast-feeding was permitted in all studies.

The case definition for rotavirus gastroenteritis used to determine vaccine efficacy required that a subject meet both of the following clinical and laboratory criteria: (1) greater than or equal to 3 watery or looser-than-normal stools within a 24-hour period and/or forceful vomiting; and (2) rotavirus antigen detection by enzyme immunoassay (EIA) in a stool specimen taken within 14 days of onset of symptoms. The severity of rotavirus acute gastroenteritis was determined by a clinical scoring system that took into account the intensity and duration of symptoms of fever, vomiting, diarrhea, and behavioral changes.

The primary efficacy analyses included cases of rotavirus gastroenteritis caused by serotypes G1, G2, G3, and G4 that occurred at least 14 days after the third dose through the first rotavirus season post vaccination.

Analyses were also done to evaluate the efficacy of RotaTeq against rotavirus gastroenteritis caused by serotypes G1, G2, G3, and G4 at any time following the first dose through the first rotavirus season postvaccination among infants who received at least one vaccination (Intent-to-treat, ITT). Rotavirus Efficacy and Safety Trial

Primary efficacy against any grade of severity of rotavirus gastroenteritis caused by naturally occurring serotypes G1, G2, G3, or G4 through the first rotavirus season after vaccination was 74.0% (95% CI: 66.8, 79.9) and the ITT efficacy was 60.0% (95% CI: 51.5, 67.1). Primary efficacy against severe rotavirus gastroenteritis caused by naturally occurring serotypes G1, G2, G3, or G4 through the first rotavirus season after vaccination was 98.0% (95% CI: 88.3, 100.0), and ITT efficacy was 96.4%, (95% CI: 86.4, 99.6). See Table 2.

Table 2
Efficacy of RotaTeq against any grade of severity of and severe\* G1-4 rotavirus gastroenteritis through the first rotavirus season postvaccination in REST

	Per P	rotocol	Intent-to	o-Treat <sup>†</sup>	
	RotaTeq	Placebo	RotaTeq	Placebo	
Subjects vaccinated	2,834	2,839	2,834	2,839	
Gastroenteritis cases					
Any grade of severity	82	315	150	371	
Severe*	1	51	2	55	
Efficacy estimate % and (95	% confidence interva	al)			
Any grade of severity		4.0 , 79.9)	60 (51.5,		
Severe*		3.0 100.0)	96.4 (86.4, 99.6)		

<sup>\*</sup>Severe gastroenteritis defined by a clinical scoring system based on the intensity and duration of symptoms of fever, vomiting, diarrhea, and behavioral changes

The efficacy of RotaTeq against severe disease was also demonstrated by a reduction in hospitalizations for rotavirus gastroenteritis among all subjects enrolled in REST. RotaTeq reduced hospitalizations for rotavirus gastroenteritis caused by serotypes G1, G2, G3, and G4 through the first two years after the third dose by 95.8% (95% CI: 90.5, 98.2). The ITT efficacy in reducing hospitalizations was 94.7% (95% CI: 89.3, 97.3) as shown in Table 3.

<sup>&</sup>lt;sup>†</sup>ITT analysis includes all subjects in the efficacy cohort who received at least one dose of vaccine.

Table 3

Efficacy of RotaTeq in reducing G1-4 rotavirus-related hospitalizations in REST							
	Per Pr	otocol	Intent-to	o-Treat*			
	RotaTeq	Placebo	RotaTeq	Placebo			
Subjects vaccinated	34,035	34,003	34,035	34,003			
Number of hospitalizations	6	144	10	187			
Efficacy estimate % and	95.8 94.7			.7			
(95% confidence interval)	(90.5,	98.2)	(89.3,	97.3)			

<sup>\*</sup>ITT analysis includes all subjects who received at least one dose of vaccine.

#### Study 007

Primary efficacy against any grade of severity of rotavirus gastroenteritis caused by naturally occurring serotypes G1, G2, G3, or G4 through the first rotavirus season after vaccination was 72.5% (95% CI: 50.6, 85.6) and the ITT efficacy was 58.4% (95% CI: 33.8, 74.5). Primary efficacy against severe rotavirus gastroenteritis caused by naturally occurring serotypes G1, G2, G3, or G4 through the first rotavirus season after vaccination was 100% (95% CI: 13.0, 100.0) and ITT efficacy against severe rotavirus disease was 100%, (95% CI: 30.9, 100.0) as shown in Table 4.

Table 4
Efficacy of RotaTeq against any grade of severity of and severe\* G1-4 rotavirus gastroenteritis through the first rotavirus season postvaccination in Study 007

	Per Pr	otocol	Intent-to	o-Treat <sup>†</sup>	
	RotaTeq	Placebo	RotaTeq	Placebo	
Subjects vaccinated	650	660	650	660	
Gastroenteritis cases					
Any grade of severity	15	54	27	64	
Severe*	0	6	0	7	
Efficacy estimate % and (9	5% confidence interva	al)			
Any grade of severity	72 (50.6,		58 (33.8,	3.4 74.5)	
Severe*	100.0 (13.0, 100.0)		100.0 (30.9, 100.0)		

<sup>\*</sup>Severe gastroenteritis defined by a clinical scoring system based on the intensity and duration of symptoms of fever, vomiting, diarrhea, and behavioral change

#### Multiple Rotavirus Seasons

The efficacy of RotaTeq through a second rotavirus season was evaluated in a single study (REST). Efficacy against any grade of severity of rotavirus gastroenteritis caused by rotavirus serotypes G1, G2, G3, and G4 through the two rotavirus seasons after vaccination was 71.3% (95% CI: 64.7, 76.9). The efficacy of RotaTeq in preventing cases occurring only during the second rotavirus season postvaccination was 62.6% (95% CI: 44.3, 75.4). The efficacy of RotaTeq beyond the second season postvaccination was not evaluated.

## Rotavirus Gastroenteritis Regardless of Serotype

The rotavirus serotypes identified in the efficacy subset of REST and Study 007 were G1, P1[8]; G2, P1[4]; G3, P1[8]; G4, P1[8]; and G9, P1[8].

In REST, the efficacy of RotaTeq against any grade of severity of naturally occurring rotavirus gastroenteritis regardless of serotype was 71.8% (95% CI: 64.5, 77.8) and efficacy against severe rotavirus disease was 98.0% (95% CI: 88.3, 99.9). The ITT efficacy starting at dose 1 was 51.0% (95% CI: 41.7, 58.9) for any grade of severity of rotavirus disease and was 96.4% (95% CI: 86.4, 99.6) for severe rotavirus disease.

In Study 007, the primary efficacy of RotaTeq against any grade of severity of rotavirus gastroenteritis regardless of serotype was 72.7% (95% CI: 51.9, 85.4) and efficacy against severe rotavirus disease was 100% (95% CI: 12.7, 100). The ITT efficacy starting at dose 1 was 48.0% (95% CI: 21.6, 66.1) for any grade of severity of rotavirus disease and was 100% (95% CI: 31.0, 100.0) for severe rotavirus disease. *Rotavirus Gastroenteritis By Serotype* 

The efficacy against any grade of severity of rotavirus gastroenteritis by serotype in REST is shown in Table 5.

<sup>&</sup>lt;sup>†</sup>ITT analysis includes all subjects in the efficacy cohort who received at least one dose of vaccine.

Table 5
Serotype-specific efficacy of RotaTeq against any grade of severity of rotavirus gastroenteritis among infants in REST through the first rotavirus season postvaccination (Per Protocol)

	Number of cases						
Serotype identified by PCR	RotaTeq (N=2,834)	Placebo (N=2,839)	% Efficacy (95% Confidence Interval)				
Serotypes present in RotaTeq							
G1, P1[8]	72	286	74.9 (67.3, 80.9)				
G2, P1[4]	6	17	63.4 (2.6, 88.2)				
G3, P1[8]	1	6	NS				
G4, P1[8]	3	6	NS				
Serotypes not present in RotaTeq							
G9, P1[8]	1	3	NS				
Unidentified*	11	15	NS				
N=number vaccinated							
NS=not significant							

<sup>\*</sup>Includes rotavirus antigen-positive samples in which the specific serotype could not be identified by PCR

## **Immunogenicity**

A relationship between antibody responses to RotaTeq and protection against rotavirus gastroenteritis has not been established. In phase 3 studies, 92.9% to 100% of 439 recipients of RotaTeq achieved a 3-fold or more rise in serum anti-rotavirus IgA after a three-dose regimen when compared to 12.3%-20.0% of 397 placebo recipients.

## **INDICATIONS AND USAGE**

RotaTeq is indicated for the prevention of rotavirus gastroenteritis in infants and children caused by the serotypes G1, G2, G3, and G4 when administered as a 3-dose series to infants between the ages of 6 to 32 weeks. The first dose of RotaTeq should be administered between 6 and 12 weeks of age (see DOSAGE AND ADMINISTRATION).

#### CONTRAINDICATIONS

A demonstrated history of hypersensitivity to any component of the vaccine.

Infants who develop symptoms suggestive of hypersensitivity after receiving a dose of RotaTeq should not receive further doses of RotaTeq.

## **PRECAUTIONS**

## General

Prior to administration of RotaTeq, the health care provider should determine the current health status and previous vaccination history of the infant, including whether there has been a reaction to a previous dose of RotaTeq or other rotavirus vaccine.

Febrile illness may be reason for delaying use of RotaTeq except when, in the opinion of the physician, withholding the vaccine entails a greater risk. Low-grade fever (<100.5°F [38.1°C]) itself and mild upper respiratory infection do not preclude vaccination with RotaTeq.

The level of protection provided by only one or two doses of RotaTeq was not studied in clinical trials.

As with any vaccine, vaccination with RotaTeq may not result in complete protection in all recipients.

Regarding post-exposure prophylaxis, no clinical data are available for RotaTeq when administered after exposure to rotavirus.

## Intussusception

Following administration of a previously licensed live rhesus rotavirus-based vaccine, an increased risk of intussusception was observed.<sup>3</sup> In REST (n=69,625), the data did not show an increased risk of intussusception for RotaTeg when compared to placebo.

In post-marketing experience, cases of intussusception have been reported in temporal association with RotaTeq. See ADVERSE REACTIONS, *Intussusception* and *Post-marketing Reports*.

Immunocompromised Populations

No safety or efficacy data are available for the administration of RotaTeq to infants who are potentially immunocompromised including:

- Infants with blood dyscrasias, leukemia, lymphomas of any type, or other malignant neoplasms affecting the bone marrow or lymphatic system.
- Infants on immunosuppressive therapy (including high-dose systemic corticosteroids). RotaTeq may be administered to infants who are being treated with topical corticosteroids or inhaled steroids.
- Infants with primary and acquired immunodeficiency states, including HIV/AIDS or other clinical
  manifestations of infection with human immunodeficiency viruses; cellular immune deficiencies;
  and hypogammaglobulinemic and dysgammaglobulinemic states. There are insufficient data from
  the clinical trials to support administration of RotaTeq to infants with indeterminate HIV status
  who are born to mothers with HIV/AIDS.
- Infants who have received a blood transfusion or blood products, including immunoglobulins within 42 days.

No safety or efficacy data are available for administration of RotaTeq to infants with a history of gastrointestinal disorders including infants with active acute gastrointestinal illness, infants with chronic diarrhea and failure to thrive, and infants with a history of congenital abdominal disorders, abdominal surgery, and intussusception. Therefore, caution is advised when considering administration of RotaTeq to these infants.

## Shedding and Transmission

Shedding was evaluated among a subset of subjects in REST 4 to 6 days after each dose and among all subjects who submitted a stool antigen rotavirus positive sample at any time. RotaTeq was shed in the stools of 32 of 360 [8.9%, 95% CI (6.2%, 12.3%)] vaccine recipients tested after dose 1; 0 of 249 [0.0%, 95% CI (0.0%, 1.5%)] vaccine recipients tested after dose 2; and in 1 of 385 [0.3%, 95% CI (<0.1%, 1.4%)] vaccine recipients after dose 3. In phase 3 studies, shedding was observed as early as 1 day and as late as 15 days after a dose. Transmission was not evaluated.

Caution is advised when considering whether to administer RotaTeq to individuals with immunodeficient close contacts such as:

- Individuals with malignancies or who are otherwise immunocompromised; or
- Individuals receiving immunosuppressive therapy.

There is a theoretical risk that the live virus vaccine can be transmitted to non-vaccinated contacts. The potential risk of transmission of vaccine virus should be weighed against the risk of acquiring and transmitting natural rotavirus.

## Information for Parents/Guardians

Parents or guardians should be given a copy of the required vaccine information and be given the "Patient Information" appended to this insert. Parents and/or guardians should be encouraged to read the patient information that describes the benefits and risks associated with the vaccine and ask any questions they may have during the visit. See PRECAUTIONS and Patient Information.

#### Drug Interactions

Immunosuppressive therapies including irradiation, antimetabolites, alkylating agents, cytotoxic drugs and corticosteroids (used in greater than physiologic doses), may reduce the immune response to vaccines.

For administration of RotaTeq with other vaccines, see DOSAGE AND ADMINISTRATION, *Use with Other Vaccines*.

Carcinogenesis, Mutagenesis, Impairment of Fertility

RotaTeq has not been evaluated for its carcinogenic or mutagenic potential or its potential to impair fertility.

## Pediatric Use

Safety and efficacy have not been established in infants less than 6 weeks of age or greater than 32 weeks of age.

Data are available from clinical studies to support the use of RotaTeq in pre-term infants according to their age in weeks since birth (see ADVERSE REACTIONS, *Safety in Pre-Term Infants*).

Data are available from clinical studies to support the use of RotaTeq in infants with controlled gastroesophageal reflux disease.

#### **ADVERSE REACTIONS**

71,725 infants were evaluated in 3 placebo-controlled clinical trials including 36,165 infants in the group that received RotaTeq and 35,560 infants in the group that received placebo. Parents/guardians were contacted on days 7, 14, and 42 after each dose regarding intussusception and any other serious adverse events. The racial distribution was as follows: White (69% in both groups); Hispanic-American (14% in both groups); Black (8% in both groups); Multiracial (5% in both groups); Asian (2% in both groups); Native American (RotaTeq 2%, placebo 1%), and Other (<1% in both groups). The gender distribution was 51% male and 49% female in both vaccination groups.

Because clinical trials are conducted under conditions that may not be typical of those observed in clinical practice, the adverse reaction rates presented below may not be reflective of those observed in clinical practice.

## Serious Adverse Events

Serious adverse events occurred in 2.4% of recipients of RotaTeq when compared to 2.6% of placebo recipients within the 42-day period of a dose in the phase 3 clinical studies of RotaTeq. The most frequently reported serious adverse events for RotaTeq compared to placebo were:

bronchiolitis (0.6% RotaTeq vs. 0.7% Placebo), gastroenteritis (0.2% RotaTeq vs. 0.3% Placebo), pneumonia (0.2% RotaTeq vs. 0.2% Placebo), fever (0.1% RotaTeq vs. 0.1% Placebo), and urinary tract infection (0.1% RotaTeq vs. 0.1% Placebo).

#### Deaths

Across the clinical studies, 52 deaths were reported. There were 25 deaths in the RotaTeq recipients compared to 27 deaths in the placebo recipients. The most commonly reported cause of death was sudden infant death syndrome, which was observed in 8 recipients of RotaTeq and 9 placebo recipients. *Intussusception* 

In REST, 34,837 vaccine recipients and 34,788 placebo recipients were monitored by active surveillance to identify potential cases of intussusception at 7, 14, and 42 days after each dose, and every 6 weeks thereafter for 1 year after the first dose.

For the primary safety outcome, cases of intussuception occurring within 42 days of any dose, there were 6 cases among RotaTeq recipients and 5 cases among placebo recipients (see Table 6). The data did not suggest an increased risk of intussusception relative to placebo.

Table 6
Confirmed cases of intussusception in recipients of RotaTeq as compared with placebo recipients during REST

RotaTeq (n=34,837) Placebo (n=34,788)

Confirmed intussusception cases within 42 days of any dose Relative risk (95% CI)<sup>†</sup>

Confirmed intussusception cases within 365 days of dose 1

Relative risk (95% CI)

13

15

Relative risk (95% CI)

0.9 (0.4, 1.9)

Among vaccine recipients, there were no confirmed cases of intussusception within the 42-day period after the first dose, which was the period of highest risk for the rhesus rotavirus-based product (see Table 7).

Table 7 Intussusception cases by day range in relation to dose in REST

	Dos	se 1	Dos	se 2	Dos	se 3	Any	Dose
Day Range	RotaTeq	Placebo	RotaTeq	Placebo	RotaTeq	Placebo	RotaTeq	Placebo
1-7	0	0	1	0	0	0	1	0
1-14	0	0	1	0	0	1	1	1
1-21	0	0	3	0	0	1	3	1
1-42	0	1	4	1	2	3	6	5

All of the children who developed intussusception recovered without sequelae with the exception of a 9-month-old male who developed intussusception 98 days after dose 3 and died of post-operative sepsis. There was a single case of intussusception among 2,470 recipients of RotaTeq in a 7-month-old male in the phase 1 and 2 studies (716 placebo recipients).

<sup>&</sup>lt;sup>†</sup>Relative risk and 95% confidence interval based upon group sequential design stopping criteria employed in REST.

#### Hematochezia

Hematochezia reported as an adverse experience occurred in 0.6% (39/6,130) of vaccine and 0.6% (34/5,560) of placebo recipients within 42 days of any dose. Hematochezia reported as a serious adverse experience occurred in <0.1% (4/36,150) of vaccine and <0.1% (7/35,536) of placebo recipients within 42 days of any dose.

#### Seizures

All seizures reported in the phase 3 trials of RotaTeq (by vaccination group and interval after dose) are shown in Table 8.

 Table 8

 Seizures reported by day range in relation to any dose in the phase 3 trials of RotaTeq

 Day range
 1-7
 1-14
 1-42

 RotaTeq
 10
 15
 33

 Placebo
 5
 8
 24

Seizures reported as serious adverse experiences occurred in <0.1% (27/36,150) of vaccine and <0.1% (18/35,536) of placebo recipients (not significant). Ten febrile seizures were reported as serious adverse experiences, 5 were observed in vaccine recipients and 5 in placebo recipients.

#### Most Common Adverse Events

#### Solicited Adverse Events

Detailed safety information was collected from 11,711 infants (6,138 recipients of RotaTeq) which included a subset of subjects in REST and all subjects from Studies 007 and 009 (Detailed Safety Cohort). A Vaccination Report Card was used by parents/guardians to record the child's temperature and any episodes of diarrhea and vomiting on a daily basis during the first week following each vaccination. Table 9 summarizes the frequencies of these adverse events and irritability.

Table 9 Solicited adverse experiences within the first week after doses 1, 2, and 3 (Detailed Safety Cohort)

Adverse experience	Dos	se 1	Dose 2		Dos	Dose 3	
•	RotaTeq	Placebo	RotaTeq	Placebo	RotaTeq	Placebo	
Florinted temperature*	n=5,616	n=5,077	n=5,215	n=4,725	n=4,865	n=4,382	
Elevated temperature*	17.1%	16.2%	20.0%	19.4%	18.2%	17.6%	
	n=6,130	n=5,560	n=5,703	n=5,173	n=5,496	n=4,989	
Vomiting	6.7%	5.4%	5.0%	4.4%	3.6%	3.2%	
Diarrhea	10.4%	9.1%	8.6%	6.4%	6.1%	5.4%	
Irritability	7.1%	7.1%	6.0%	6.5%	4.3%	4.5%	

<sup>\*</sup>Temperature ≥100.5°F [38.1°C] rectal equivalent obtained by adding 1 degree F to otic and oral temperatures and 2 degrees F to axillary temperatures

#### Other Adverse Events

Parents/guardians of the 11,711 infants were also asked to report the presence of other events on the Vaccination Report Card for 42 days after each dose.

Fever was observed at similar rates in vaccine (N=6,138) and placebo (N=5,573) recipients (42.6% vs. 42.8%). Adverse events that occurred at a statistically higher incidence (i.e., 2-sided p-value <0.05) within the 42 days of any dose among recipients of RotaTeq as compared with placebo recipients are shown in Table 10.

Table 10

Adverse events that occurred at a statistically higher incidence within 42 days of any dose

	RotaTeq	Placebo
Adverse event	N=6,138	N=5,573
	n (%)	n (%)
Diarrhea	1,479 (24.1%)	1,186 (21.3%)
Vomiting	929 (15.2%)	758 (13.6%)
Otitis media	887 (14.5%)	724 (13.0%)
Nasopharyngitis	422 (6.9%)	325 (5.8%)
Bronchospasm	66 (1.1%)	40 (0.7%)

## Safety in Pre-Term Infants

RotaTeq or placebo was administered to 2,070 pre-term infants (25 to 36 weeks gestational age, median 34 weeks) according to their age in weeks since birth in REST. All pre-term infants were followed for serious adverse experiences; a subset of 308 infants was monitored for all adverse experiences. There were 4 deaths throughout the study, 2 among vaccine recipients (1 SIDS and 1 motor vehicle accident) and 2 among placebo recipients (1 SIDS and 1 unknown cause). No cases of intussusception were reported. Serious adverse experiences occurred in 5.5% of vaccine and 5.8% of placebo recipients. The most common serious adverse experience was bronchiolitis, which occurred in 1.4% of vaccine and 2.0% of placebo recipients. Parents/guardians were asked to record the child's temperature and any episodes of vomiting and diarrhea daily for the first week following vaccination. The frequencies of these adverse experiences and irritability within the week after dose 1 are summarized in Table 11.

Table 11
Solicited adverse experiences within the first week of doses 1, 2, and 3 among pre-term infants

	Solicited adverse experiences within the fi		,	Dose 2		se 3
Adverse event	RotaTeq	Placebo	RotaTeq	Placebo	RotaTeq	Placebo
	N=127	N=133	N=124	N=121	N=115	N=108
Elevated temperature*	18.1%	17.3%	25.0%	28.1%	14.8%	20.4%
	N=154	N=154	N=137	N=137	N=135	N=129
Vomiting	5.8%	7.8%	2.9%	2.2%	4.4%	4.7%
Diarrhea	6.5%	5.8%	7.3%	7.3%	3.7%	3.9%
Irritability	3.9%	5.2%	2.9%	4.4%	8.1%	5.4%

<sup>\*</sup>Temperature ≥100.5°F [38.1°C] rectal equivalent obtained by adding 1 degree F to otic and oral temperatures and 2 degrees F to axillary temperatures

## Post-marketing Reports

The following adverse events have been identified during post-approval use of RotaTeq from reports to the Vaccine Adverse Event Reporting System (VAERS).

Reporting of adverse events following immunization to VAERS is voluntary, and the number of doses of vaccine administered is not known; therefore, it is not always possible to reliably estimate the adverse event frequency or establish a causal relationship to vaccine exposure using VAERS data.

In post-marketing experience, the following adverse events have been reported in infants who have received RotaTeg:

## Gastrointestinal:

Intussusception

Hematochezia

## Reporting Adverse Events

Parents or guardians should be instructed to report any adverse events to their health care provider.

Health care providers should report all adverse events to the U.S. Department of Health and Human Services' Vaccine Adverse Events Reporting System (VAERS).

VAERS accepts all reports of suspected adverse events after the administration of any vaccine, including but not limited to the reporting of events required by the National Childhood Vaccine Injury Act of 1986. For information or a copy of the vaccine reporting form, call the VAERS toll-free number at 1-800-822-7967 or report on line to www.vaers.hhs.gov.<sup>4</sup>

#### DOSAGE AND ADMINISTRATION

## FOR ORAL USE ONLY. NOT FOR INJECTION.

The vaccination series consists of three ready-to-use liquid doses of RotaTeq administered orally starting at 6 to 12 weeks of age, with the subsequent doses administered at 4- to 10-week intervals. The third dose should not be given after 32 weeks of age (see CLINICAL STUDIES).

There are no restrictions on the infant's consumption of food or liquid, including breast milk, either before or after vaccination with RotaTeq.

Do not mix the RotaTeq vaccine with any other vaccines or solutions. Do not reconstitute or dilute (see INSTRUCTIONS FOR USE).

Each dose is supplied in a container consisting of a squeezable plastic, latex-free dosing tube with a twist-off cap, allowing for direct oral administration. The dosing tube is contained in a pouch (see INSTRUCTIONS FOR USE).

Use with Other Vaccines

In clinical trials, RotaTeq was routinely administered concomitantly with diphtheria and tetanus toxoids and acellular pertussis (DTaP), inactivated poliovirus vaccine (IPV), *H. influenzae* type b conjugate vaccine (Hib), hepatitis B vaccine, and pneumococcal conjugate vaccine (see CLINICAL STUDIES). The safety data available are in the ADVERSE REACTIONS section.

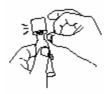
There was no evidence for reduced antibody responses to the diphtheria or tetanus toxoid components of DTaP or to the other vaccines that were concomitantly administered with RotaTeq. However, insufficient immunogenicity data are available to confirm lack of interference of immune responses when RotaTeq is concomitantly administered with childhood vaccines to prevent pertussis.

#### INSTRUCTIONS FOR USE

To administer the vaccine:

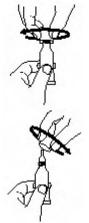


Tear open the pouch and remove the dosing tube.

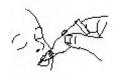


Clear the fluid from the dispensing tip by holding tube vertically and tapping cap.

Open the dosing tube in 2 easy motions:



- 1. Puncture the dispensing tip by screwing cap *clockwise* until it becomes tight.
- 2. Remove cap by turning it counterclockwise.



Administer dose by gently squeezing liquid into infant's mouth toward the inner cheek until dosing tube is empty. (A residual drop may remain in the tip of the tube.)

If for any reason an incomplete dose is administered (e.g., infant spits or regurgitates the vaccine), a replacement dose is not recommended, since such dosing was not studied in the clinical trials. The infant should continue to receive any remaining doses in the recommended series.

Discard the empty tube and cap in approved biological waste containers according to local regulations.

## **HOW SUPPLIED**

No. 4047 – RotaTeq, 2 mL, a suspension for oral use, is a pale yellow clear liquid that may have a pink tint. It is supplied as follows:

NDC 0006-4047-31 package of 1 individually pouched single-dose tube

NDC 0006-4047-41 package of 10 individually pouched single-dose tubes.

#### Storage

Store and transport refrigerated at 2-8°C (36-46°F). RotaTeq should be administered as soon as possible after being removed from refrigeration. For information regarding stability under conditions other than those recommended, call 1-800-MERCK-90.

Protect from light.

RotaTeq should be discarded in approved biological waste containers according to local regulations.

The product must be used before the expiration date.

#### REFERENCES

- 1. Parashar UD et al. Global illness and deaths caused by rotavirus disease in children. Emerg Infect Dis 2003:9(5):565-572.
- Parashar UD, Holman RC, Clarke MJ, Bresee JS, Glass RI. Hospitalizations associated with rotavirus diarrhea in the United States, 1993 through 1995: surveillance based on the new ICD-9-CM rotavirus-specific diagnostic code. J Infect Dis 1998:177:13-7.
- Murphy TV, Gargiullo PM, Massoudi MS et al. Intussusception among infants given an oral rotavirus vaccine. N Engl J Med 2001;344:564-572.
- Centers for Disease Control and Prevention. General recommendations on immunization: recommendations of the Advisory Committee on Immunization Practices (ACIP) and the American Academy of Family Physicians (AAFP). MMWR 2002;51(RR-2):1-35.



Issued January 2007 Printed in USA